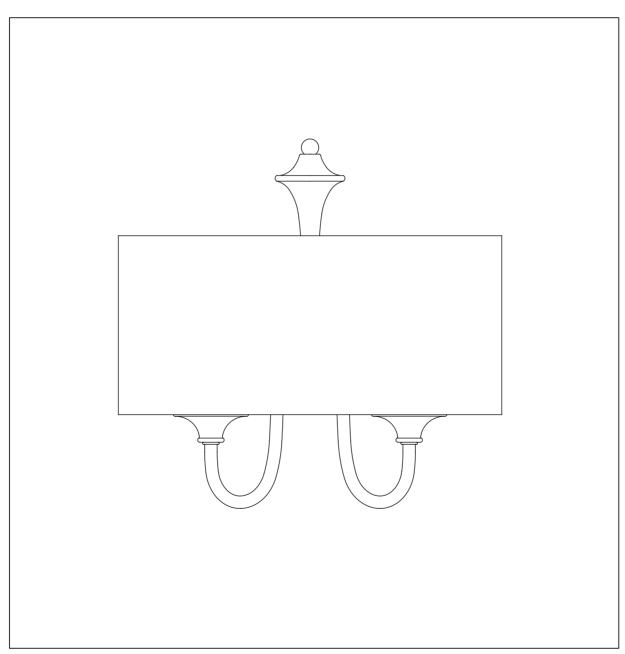


PRODUCT NAME: Bongo 1-Light Wall Sconce

ITEM NUMBER: 10012

Please consult your electrician for hanging fixture and wiring.



Bulb (not included): 1x60W Medium Base Bulb

IMPORTANT: Turn off the power at the main fuse or circuit breaker box before starting installation

(A)

(B)

(C)

(D)

(E)



**Bracket** 

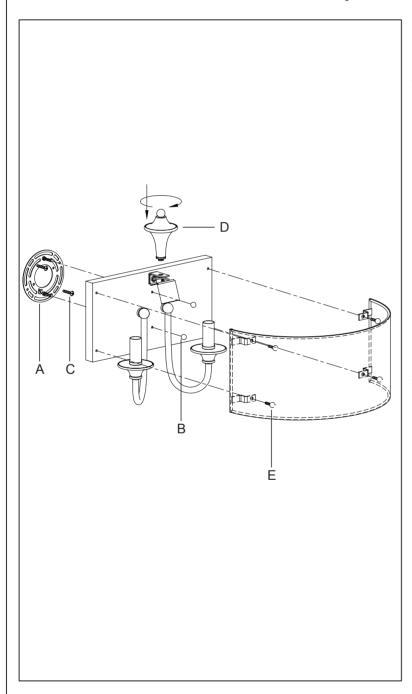
Ball Nuts(2Pcs)

Decorating part

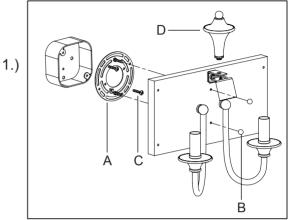
Ball Screws(4Pcs)

Locate all hardware & components before discarding packaging

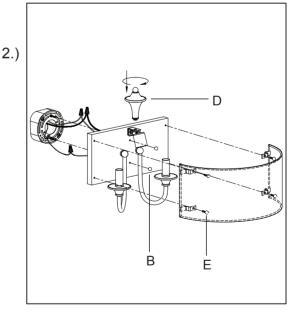
Mounting Screws(2Pcs)



Cleaning & Care: Clean with soft cloth and a mild detergent. Do not use abrasive cleaner.



Step1:Remove mounting bracket from fixture and install to electrical box.



Step2:Wire fixture to wires in outlet box.
Copper wire is for Ground. Attach canopy
to mounting bracket and tighten with ball
nuts.Place shade on the Base and tighten
with the Ball Screws.Screw the Decorating
part (D) into the Base and tighten.