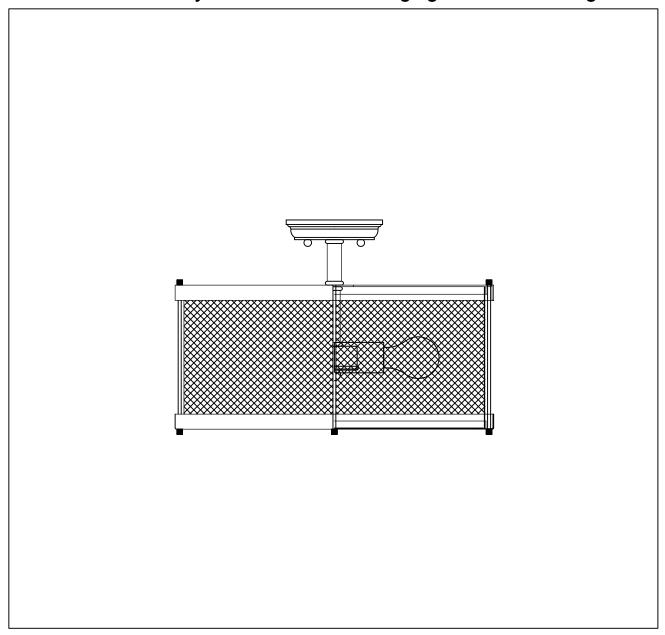


PRODUCT NAME: Palladium ITEM NUMBER: 20110

Please consult your electrician for hanging fixture and wiring.



Bulb(not included): 3x 60watts Max Medium Base Bulbs

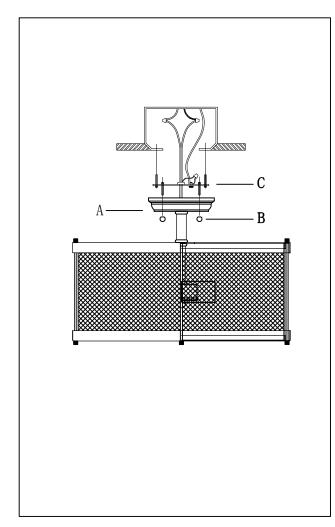
PRODUCTS ARE NOT INENDED FOR COMMERCIAL USE.

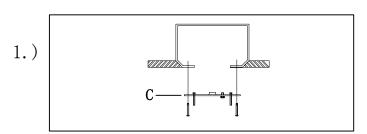
MADE IN CHINA Page 1 of (2)

IMPORTANT: Turn off power at the main fuse or circuit breaker box before starting installation

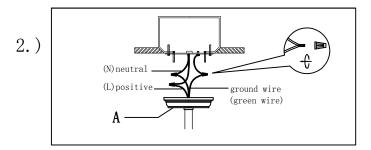


Locate all hardware & components before discarding packaging

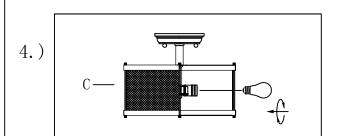




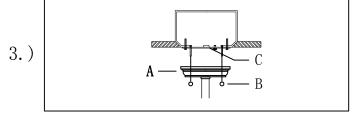
Step. 1: Install mounting bracket(C) to outlet box.



Step. 2: Wire fixture to wires in outlet box. Copper/green wire is for Ground.



Step. 4: Install max 60 watts medium base bulb(not included) into socket.



Step. 3: Attach fixture to mounting
bracket(C) and tighten with ball
nut(B).

Cleaning & Care:

Clean with soft cloth and a mild detergent. Do not use abrasive cleaner.