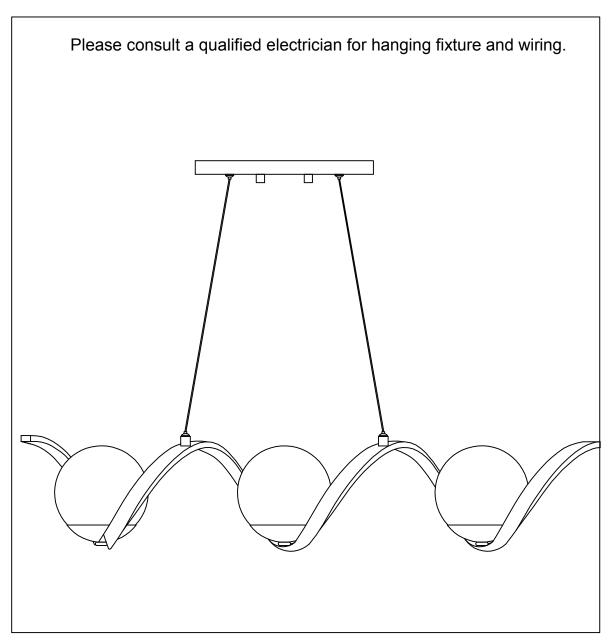


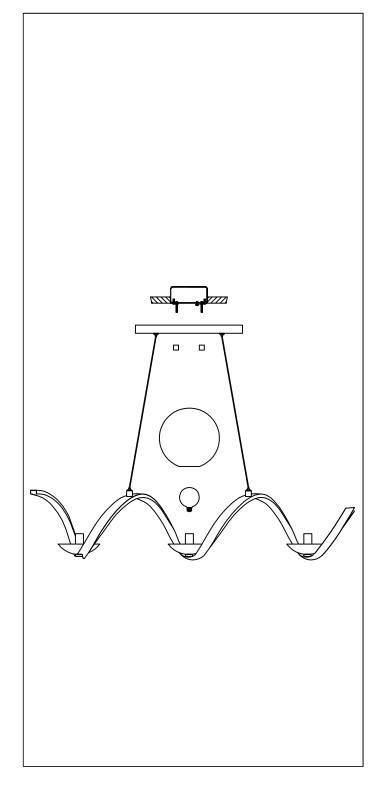
PRODUCT NAME: Curlicue 3 Light Pendant ITEM NUMBER: 35103CDBKPN

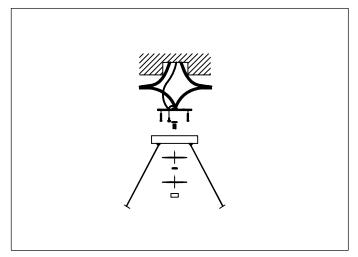


Bulb (not included): 3\*40W E12 Bulbs

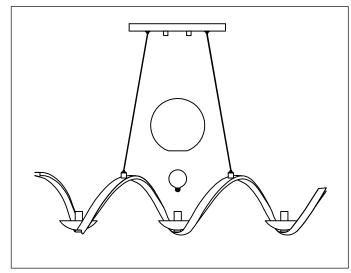
IMPORTANT: Turn off the power at the main fuse or circuit breaker box before starting installation

## Locate all hardware & components before discarding packaging





- 1.Remove mounting bracket from fixture and install to electrical box.
- 2. Adjust wire length to desired mounting height, and tighten strain relief screws to secure.
- 3. Wire fixture to wires in outlet box. Copper wire is for Ground.
- 4. Install fixture to bracket and using center lock up on the canopy.



- 5. Install maximum 40W E12 candelabra bulb. (G16.5 Recommended)
- 6. Place glass shade over bulb and let rest on bobeche.