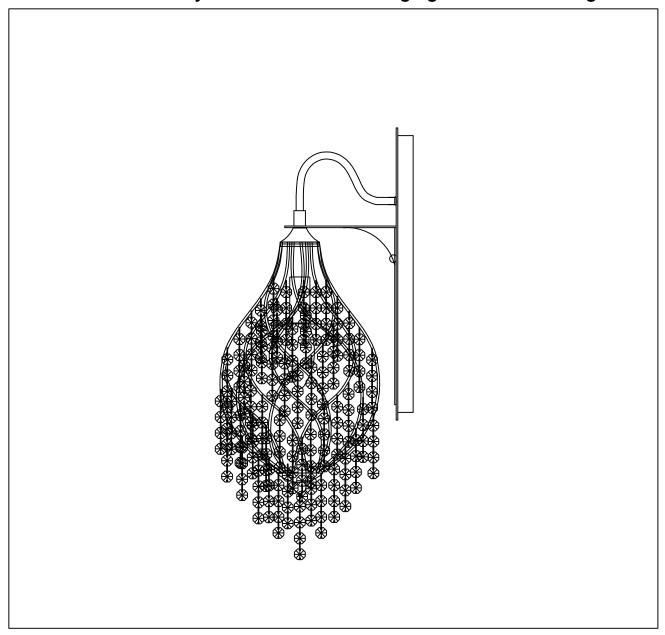


PRODUCT NAME: Twirl ITEM NUMBER: 22001

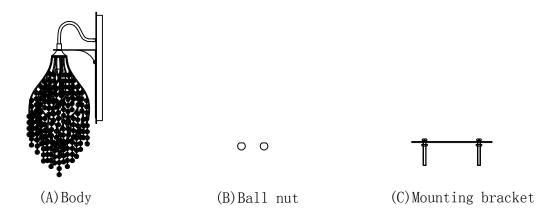
Please consult your electrician for hanging fixture and wiring.



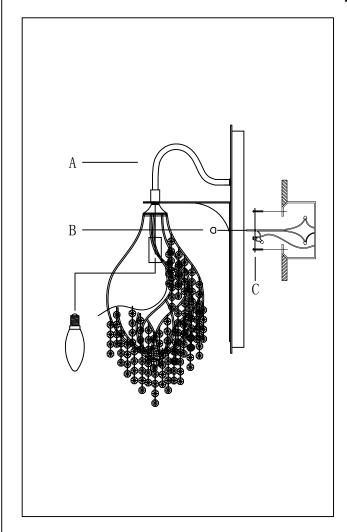
Bulb(not included):1x 60 watt max candelabra bulb

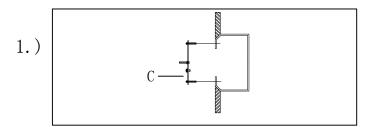
PRODUCTS ARE NOT INENDED FOR COMMERCIAL USE.

IMPORTANT: Turn off power at the main fuse or circuit breaker box before starting installation

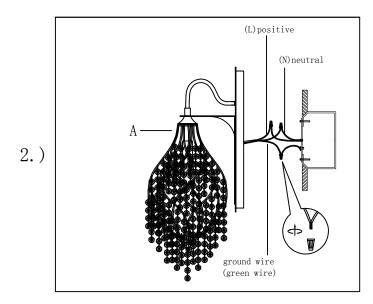


Locate all hardware & components before discarding packaging





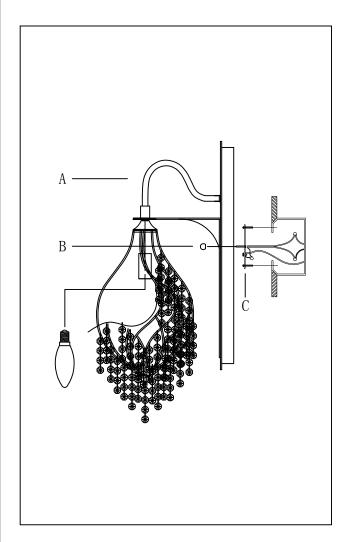
Step. 1: Install mounting bracket(C) to
outlet box.

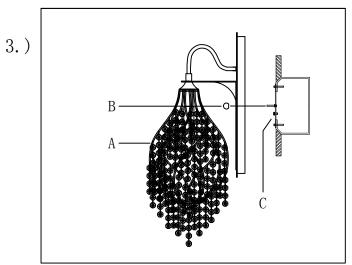


Step. 2: Carefully unwrap fixture. Wire fixture to wires in outlet box. Copper/green wire is for Ground.

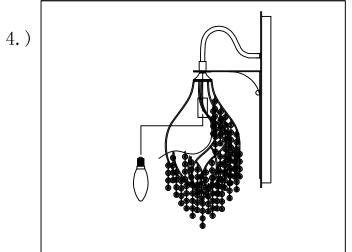
Cleaning & Care:

Clean with soft cloth and a mild detergent. Do not use abrasive cleaner. IMPORTANT: Turn off power at the main fuse or circuit breaker box before starting installation





Step. 3: Attach fixture to mounting
bracket(C) and tighten with Ball
nut(B).



Step. 4: Install max 60 watt candelabra bulb (not included) into socket.

Cleaning & Care:

Clean with soft cloth and a mild detergent. Do not use abrasive cleaner.